



S05MS Series WR05 Frequency Extension Modules 140 to 220 GHz

DESCRIPTION

The S05MS Series will expand your existing microwave Signal Generator capabilities to conduct measurements in WR-05 (140-220 GHz). These frequency extension modules easily connect to the output of a signal generator providing a high performance source for your DUT characterization activities. Characterize the DUT with the confidence that it will produce accurate results with superior performance of output power, spurious and harmonics. Specialized part numbers are available to avoid using an external power supply.



HIGHLIGHTS	APPLICATIONS
Modular design	Maximum power with close proximity connections
 High Output Power of -9 dBm 	Ample power for most test conditions
Microwave synthesizer determines frequency accuracy and resolution	Precise setting of mm-wave frequencies
 Phase noise adheres to 20 log (n) degradation 	Spectral purity enables phase noise measurements
Adjustable Height Control	Convenient connections to DUT on test benches
 Optional power supply configuration for PSG 	Simplify setup by using synthesizer as power supply
Full continuous waveguide band coverage	Flexibility to handle multiple applications
RoHS compliant	Environmentally friendly





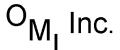
ELECTRICAL AND PERFORMANCE SPECIFICATIONS (+25°C)

After a 0.5 hour warm-up period, the S05MS module will satisfy the following specifications.

Electrical Characteristics ¹	MIN	TYP	MAX
System Operating Frequency	140		220
RF out (dBm) typ. ²	-13	-9	-5
Higher order output harmonics (dBc) typ. ³		< -20	
In-Band Spurious (dBc) typ. ⁴		≤ -20	
RF in VSWR		≤ 2.0	
RF out VSWR		≤ 1.7	
Operating Temperature Range	+20° C	+25° C	+30° C

Module Characteristics ¹	Description
Test Port, System Output Interface ⁵	WR-05
RF System Input	SMA(f)
RF Input Frequency	11.6 to 18.4 GHz
RF Input Power	$+10 \text{ dBm} \pm 1.5 \text{ dB}$
RF Input Damage Level	+20 dBm
RF Multiply Factor	x12
DC (+12 VDC) Power Requirements	+1.5 A, typ.
Size (L x W x H) ⁶	5.33" × 4.25" × 2.70"
Weight	< 2 lbs

¹ Specifications are typical and subject to change without notice



S05MS Datasheet: Rev. E Release Date: 09-2021

² As there are no internationally recognized power standards above 110 GHz, any power data supplied above 110 GHz is traceable only to OML's Calorimeter

³ As relates to the desired output frequencies. Applicable only with Keysight PSG & 8360 series synthesizers and Anritsu MG36xx, 68xxx/69xxx & 67xx series synthesizers.

⁴ In-band mixing products. Typically ≤-15 dBc in the lower 10% of the waveguide band. Applicable only with Keysight PSG & 8360 series synthesizers and Anritsu MG36xx, 68xxx/69xxx & 67xx series synthesizers.

⁵ Test Port Flange Configuration is compatible with MIL-DTL-3922/67E (UG387/U-M)

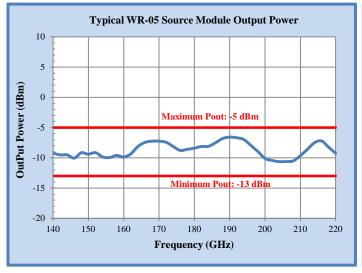
⁶ Height excludes the adjustable rubber feet length and depth dimension excludes the output waveguide length

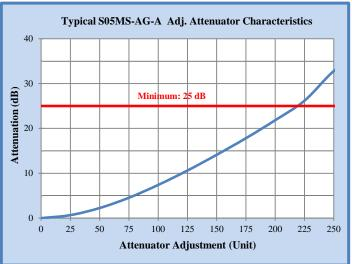


(WR15 WR12 WR10 WR08 WR06 WR05 WR03 WR02.2

TYPICAL PERFORMANCE

The following typical performance is possible with the S05MS Series modules.





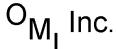
ORDER INFORMATION

Model	Description
S05MS	WR-05 Source Module Accessories: DC power cable, Dual Banana Plug to 7 Pin Circular Bayonet Plug (V00DCBC1)
S05MS-AG	WR-05 Source Module, Option AG (Keysight DC power cable) Accessories: DC power cable (V00DCDC2), RF Cable SMA (m/m) (V00LOIF)

Options	
-A	Adds 0 to 25 dB Manual Adjustable Attenuator to the RF Path

Standard Accessories	
V00DCBC11	Dual Banana Plug to 7 Pin Circular Bayonet Plug DC power cable, 3 ft
VDCPW12-51	DC Power Supply (7-Pin Output Circular Jack & US AC Power Cord), 12VDC 5A Output.
V00DCDC22	D connector plug to 7 pin Circular Bayonet Plug DC power cable, 6 ft (Keysight PSG series with "Source module interface" output)
VDCPW09-43	DC Power Supply (7-Pin Output Circular Jack & US AC Power Cord), 9VDC 4.5A Output.
V00LOIF	Test Port Ext. Cable, DC to 18 GHz, 3 ft, SMA(m) - SMA(m), 50 Ohm

Applicable to SxxMS models only



² Applicable to SxxMS-AG models only

³ Required for Keysight PSG series signal generator without "Source module interface" output to energize OML source module





S05MS Series WR05 Frequency Extension Modules 140 to 220 GHz

MECHANICAL DIMENSIONS (If necessary, contact OML for more detailed drawings)

